





Australians have trusted B&D's garage door automation products for decades. Our latest Controll-A-Door® range builds on our rich heritage by combining smooth and reliable operation with a range of features that help protect your family and belongings.



## SECURE GARAGE DOOR CONTROL AT YOUR FINGERTIPS

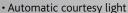


# Controll-A-Door® S

### Overhead Sectional Door Opener

Combines secure, smooth and reliable garage door control with the added peace of mind of a 5 year manufacturer's warranty\* and premium remote controls.

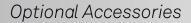
- · Smooth and efficient 800N motor
- Soft start and stop to reduce door stress











#### Entry Keypad

Allows entry to the garage without a remote transmitter. Great for children. No need to give them a key or transmitter as they can enter the house with their PIN.

### Wireless Safety Beams

If you have young children or pets, safety beams provide added safety and security. If the beam is broken while the door is closing, it will automatically stop and reverse. B&D always recommend the use of safety infra-red beams on all automatic garage doors.

### Rechargeable Battery Back Up

If power supply to the opener is broken, the door will still be operational with the rechargeable battery back up.

Suits single and double sized Sectional doors up to 16.5m<sup>2</sup>







# **②** Controll-A-Door® Power Drive™

### Rolling Door Opener

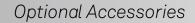
Power Drive<sup>™</sup> is our most popular rolling door opener and features the power to effortlessly operate the majority of residential rolling doors.

- Powerful yet quiet 600N Motor
- · Long lasting LED automatic courtesy lights
- · Soft start and stop to reduce door stress









### Entry Keypad

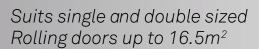
Allows entry to the garage without a remote transmitter. Great for children. No need to give them a key or transmitter as they can enter the house with their PIN.

### Wireless Safety Beams

If you have young children or pets, safety beams provide added safety and security. If the beam is broken while the door is closing, it will automatically stop and reverse. B&D always recommend the use of safety infra-red beams on all automatic garage doors.

### Rechargeable Battery Back Up

If power supply to the opener is broken, the door will still be operational with the rechargeable battery back up.





		OVERHEAD SECTIONAL DOORS			ROLLING DOORS
SPECIFICATION	SPECIFICATION EXPLAINED	S	ADVANCE	PRODIGY	POWER DRIVE
Peak Pulling Force	The motor's peak pulling force should suit the door type to provide optimal performance with minimal noise.	800N	1000N	1000N	600N
Motor Type	Our range of custom designed DC motors deliver smooth, quiet and reliable operation.	DC	DC	DC	DC
Maximum recommended door size	Each opener is specifically designed to efficiently operate doors up to a specific size.	16.5m²	18m²	18m²	16.5m²
Typical travel speed	The speed at which the door travels when being opened or closed.	140mm / Second	90-110-130mm / Second	90-110-130mm / Second	120mm / Second
Soft Start & Soft Stop	Increases and decreases the speed of operation to reduce stress on the door and reduce noise.	Yes	Yes	Yes	Yes
Low Standby Power	When the opener is not in use, you can rest assured that your opener is not excessively draining power.	Yes	Yes	Yes	Yes
Rail & Drive Type	For sectional door openers, the rail and drive run along the ceiling to connect the automatic opener to the garage door.	Steel* / Chain**	Steel* / Chain**	Steel* / Belt***	N/A
Service Indicator	The clever logics inside our Controll-A-Door openers alert you when a service is due to maximise the life of your opener.	Yes	Yes	Yes	Yes
Courtesy Light	The courtesy light illuminates when the door is opened improving visibility and safety.	Yes - Festoon	Yes - LED	Yes - LED	Yes - LED
Smart Phone Control	Allows you to control and monitor your garage door via your smart phone. Smart Phone Control Kit is an optional extra.	No	No	Yes Optional	No
Remote Controls	Our Premium Tri-Tran+ remote controls provide superior security and excellent operating range whilst virtually eliminating interference from other wireless devices.	2 x Premium Tri-Tran+ Remote Controls and Wall Button	2 x Premium Tri-Tran+ Remote Controls and Wall Button	2 x Premium Tri-Tran+ Remote Controls and Wall Button	2 x Premium Tri-Tran+ Remote Controls and Wall Button
Warranty	Warranty - Our manufacturer's warranty is backed by a nationwide team of garage door and opener service professionals.	5 year / 20,000 Cycle Warranty	5 year / 20,000 Cycle Warranty	5 year / 20,000 Cycle Warranty	5 year / 20,000 Cycle Warranty

<sup>\*</sup> Aluminium Rail optional. \*\* Belt Drive optional. \*\*\* Chain Drive optional.

### YOUR **B&D REPRESENTATIVE** IS:

International Customers call +61 2 9722 5555 fax +61 2 9771 6385 or email bndint@bnd.com.au

Doors & Openers®

THERE'S SO MUCH MORE BEHIND A B&D DOOR

B&D Doors has offices servicing all states.
For more details on this product or our other ranges,
call **13 62 63** or visit **www.bnd.com.au** 

#### Notes / Information

- a) All B&D Controll-A-Door openers feature a full 5 year/20,000 cycle, on site warranty on the opener, including labour to repair. Opener must be installed by an approved B&D dealer or installer. 12 month warranty on transmitters. (LED's and batteries excluded). Full details of the warranty are available from www.bnd.com.au. Warranty only applies to openers purchased and installed in Australia or New Zealand. Warranty only valid if warranty conditions are met.
- b) The company reserves the right to make changes or improvements to the products or accessories without notice and without incurring any obligation to make similar changes or improvements to goods previously ordered. Specifications subject to change without notice.
- c) Prefixed Trademarks are trademarks of B&D Australia Pty Ltd.
- d) B&D products have many patents and registered designs applicable. Patent no. 050922.
- e) Details correct at date of publication.